

Energy-Efficient PSO and Latency Based Group Discovery Algorithm in Cloud Scheduling

Nandhini A.

PG Scholar, Sri Ramakrishna Engineering College, Coimbatore, Tamil Nadu, India E-mail: nandhini142@gmail.com

Saravana Balaji B.

Assistant Professor, Sri Ramakrishna Engineering College, Coimbatore, Tamil Nadu, India E-mail: saravanabalaji.b@gmail.com

Abstract- Cloud computing is a large model change of computing system. It provides high scalability and flexibility among an assortment of on-demand services. To imporve the performance of the multi-cloud environment in distributed application might require less energy efficiency and minimal inter-node latency correspondingly. The major problem is that the energy efficiency of the cloud computing data center is less if the number of server is low, else it increases. To overcome the energy efficiency and network latency problem a novel energy-efficient particle swarm optimization representation for multi-job scheduling and Latency representation for the grouping of nodes with respect to network latency is proposed. The scheduling procedure is through on the basis of network latency and energy efficiency. Scheduling schema is the main part of Cloud Scheduler component, which helps the scheduler in scheduling decision on the base of dissimilar criterion. It also works well with incomplete latency information and performs intelligent grouping on the basis of both network latency and energy efficiency. Design a realistic particle swarm optimization algorithm for the cloud servers and construct an overall energy competence based on the purpose of the servers and calculation of fitness value for each cloud servers. Also, in order to speed up the convergent speed and improve the probing aptitude of our algorithm, a local search operative is introduced. Finally, the experiment demonstrates that the proposed algorithm is effectual and well-organized.

Index Terms— Cloud Computing, Network Latency, Energy Efficiency, Particle Swarm Optimization (PSO) and Multi-Job Scheduling

I. INTRODUCTION

Cloud computing becomes a one of important rising and an empowering technology in now a days, because which through us to consdier beyond what is possible. These technologies related services are offered by general 3-tier architecture. The complete architecture of the cloud technology performed based on the user request to service the requirments or perform scheduling based on user required task or job.In order to perform scheduling strategy it incorporates of the resource provider, the service

Providers and the consumers are the Service provider requires particular new hardware resources or resource provider to perform service request given by the user. It becomes the one of the technology [1] for empowering well-situated, on-demand network admission to a public collection of specific cloud computing resources ,that can be quickly provisioned and delivered with less organization effort. As a new business model, though a individual privileged are provided by that services such as on-demand self-service, wide network access, and quick flexibility. Cloud computing faces a number of new challenges. One of the well-known challenges is the energy efficiency of cloud servers or data centers.

If an appliance requires organization between dissimilar cloud nodes, then the performance of cloud technology degraded due to the network latency, elevated inter-node latency. Thus presents a high demand to contain the inter-node latency as smallest as probable. In order to enclose a solution for this situation must include a collection of nodes which have less inter-node latency and also have the minimal number of nodes necessary for the application. Necessary a precise method, which is mainly valuable for distributed application, which desire to run on numerous nodes and have smallest amount probable inter-node latency. According to the current CEMS project from amazon's [2], amortization schedule for 3-years and amortization schedule for 15 -years are crosspodingly used for servers. In other words, the largest speculation to construct data centers for cloud computing is not simply to obtain millions of server equipment, but also to acquire the distribution and cooling infrastructure and to compensate the bill for energy utilization of every one of these facilities.

In order to solve that problem such as network latency and energy efficiency, a technique called latency and particle swarm optimization based energy-efficient multijob scheduling is proposed to supports both the problems. This effort mostly focuses on how to develop the energy efficiency and decrease the network latency of servers during suitable scheduling strategies.

Taking complete concern of the association among the performance and energy utilization of servers, network latency for energy efficiency proposes a new particle swarm optimization based energy-efficient multi-job scheduling model based on the cloud environment, MapReduce and give its equivalent particle swarm optimization algorithm. Latency based is used, to model for grouping the nodes with smallest inter-node latency together. This algorithm fulfills all the necessities mentioned in the problem statement. The network latency algorithm is moderately able to group the nodes with the less obtainable latency information and make equally selected groups with negligible communication overhead with less energy efficiency in cloud environment. But, the requirement's in the existing methods that does not satisfied in one or more condition. But none of them fulfills all of the requirements. Proposed work fulfills all the requirements as mentioned above. The whole work of the paper is organized as below the section 2 study the network latency and energy efficiency problem related methods, section 3 latency and particle swarm optimization based energy-efficient multi-job scheduling for group discovery algorithm, section 4 experimental results were measured and finally section 5 concludes the result.

II. RELATED WORK

Clustering or grouping of the nodes in the cloud environment has a several characteristics is referred to as community detection. Community, group, or cluster detection comprise be completed for various areas and fields, together with internet [3], WWW [4], biological network [5], extract network [6], graph theory [7] and so on. Dissimilar algorithms have been proposed to modify to the requirements of the regulation. The majority of these algorithms are based on grouping of nodes on the foundation of association calculation for an exacting node.

Resource Aware Cloud computing framework (RAC2) [8] and the accomplishment of its algorithm is constituent of the Resource Awareness Cloud Scheduling (RACS) constituent. RACS component assist the scheduler in the creation more of well-organized scheduling decisions on the foundation of dissimilar resource characteristics/ criterion. Network latency becomes one of those criterions. With the assist of cloud resource manager, RACS has information regarding the numeral number of nodes obtainable from dissimilar cloud operator and community detection.

Due to the advance development of cloud service provider technology, an organization has to choose variety of cloud operators. But it becomes actually complicated to choose one cloud operator, as better than the other cloud operatores within the same cloud services and lacking following in various other services and attributes. NACS module assists the scheduler in responsibility, this significant choice of nodes assortment. For carrying out tests rationale, have plugged in our scheduler section with ProActive scheduler [3]. ProActive is an open source cloud middle-ware, which enables the consumer to accomplish its tasks on a group or cloud infrastructure.

Anderson et al. [9] developed a Local spectral partitioning algorithm for partitioning the cloud

operations. It is one of the types of graph partitioning algorithm and it use page rank vector to attain its partitioning procedure for operators. They expected to decrease the conductance in their algorithm. It can cluster the nodes on the beginning of connection assessment and generate equally restricted groups. It also does not necessitate an algorithm to run every time, whenever you like a procedure demands for a cluster.

Lang et al. [10] also presented a graph partitioing algorithm Flow-based Metis+MQI .The main aim of the algorithm is to increase the conductance of graph cuts. They have shared MQI with Metis to achieve a heuristic graph partitioner to discover the outcome. It can cluster the nodes on the beginning of connection value and construct equally restricted groups. Similar to Local Spectral, it furthermore does not necessitate the algorithm to run every time, every time a procedure demands for a cluster.

Garcia et al. [11] presented a Hierarchical compact algorithm and hierarchical star algorithm for measuring the group nodes collection; it is based on universal structure for agglomerative hierarchical clustering. In which they experienced and compared these algorithms. The structure is based on graphs. They attain the dissimilar hierarchical agglomerative clustering algorithms starting this structure by using dissimilar measures. They measured the result of these algorithms using the normal document collections. The structure doesnot work well on each and every node of connection value, it also doesnot generate equally restricted groups with additional time complication.

To decrease the energy utilization of data centers and recover energy efficiency, numerous scholars have completed a number of associated researches, such as literatures [12-16]. Decrease energy addicted by cooling scheme. For instance, you preserve to use Google's "free cooling" approach, heat of each servers from free cooling mode are removed by using low heat ambient air.

Google states that still there is no specfic cooling equipment avaliable for data centers in Belgium [17]. According to the success of google engineers, the climatic conditions of the belgium support free cooling approximately year-round, with temperatures increasing higher than the suitable assortment for free cooling concerning seven days per year. Improve the energy efficiency of servers are responsive with the aim of low energy consumption of a server is mostly outstanding to its idle status caused by low CPU consumption.

Even at an extremely low load CPU upto ten percentage (10%) CPU utilization, the power addicted is greater than half of the percentage (50%) of the peak power [18]. Thus, the energy effectiveness of servers plays a significant responsibility for the complete energy efficiency of the data center.

III. LATENCY AND PARTICLE SWARM Optimization Based Energy-Efficient Multi-Job Scheduling For Group Discovery Algorithm

In existing network latency grouping algorithm doesn't add the energy efficiency conception in all stages of group discovery algorithm, so it becomes more energy consumption with less network latency to overcome the problem, a proposed work tradeoff among energy consumption and network latency for group discovery algorithm. The basics of the proposed work are grouping the similar nodes with less inter-node latency and less energy utilization for every service provider (SP). In the initial stage of cloud scheduler, it makes the decision for scheduling based on the grouping information obtained from network latency and PSO based energy efficiency multi-job scheduling algorithm. In this resolution, it is reasonably proficient to cluster the nodes with the smallest obtainable latency and enegry infromation results from PSOBEMJS (). Latency and energy information is accessible only for those nodes, which comprise done several communications through other nodes. Thus the sensible result of which heuristically performs the combination decision on incomplete latency and energy information. For network latency this work doesnot depend on broadcasting schema to evaluate the inter-node latency, since these schemas consumes larger energy with high bandwidth and put a burden on network traffic. It doesnot send a message to neighbour nodes or other nodes to evaluate the network latency, to evaluate the network latency for the nodes with the same communication by using piggy back technique.

The algorithm runs for each and every time to find the less network latency and minumum energy efficiency also evaluated using multi job scheduling algorithm in same intiliazation phase. This latency and energy efficiency is compared to a threshold, PMU and group threshold value, for making the decision to group the similar nodes. The iteration of the algorithm is performed when it is equals to the number of nodes with number of times. The algorithm has three dissimilar phases; initialization, configuration and reconfiguration. Initialization phase is dependable to place the situation for the algorithm implementation. Configuration phase is dependable to find out the groups, it is the major core part of the phase. In detail it is the concrete group discovery phase. Final phase of the algorithm is Reconfiguration phase. It groups the nodes which are not grouped with other nodes in the configuration phase. Before going more into the details of these phases, first introduce the energy efficiency algorithm that are going to be used in group discovery algorithm.

Improving the energy effectiveness of cloud servers, the Power usage effectiveness (PUE) of data centers can be improved. Though, this energy utilization problem cannot be easily solved by using general load balancing between the servers consequently while to formulate all the servers CPU utilization as an alternative, there exists an best performance and energy peak for each server [18]. Energy utilization per task is inclined by the CPU consumption of servers other than, in order to make simpler the representation, simply consider the impact of CPU utilization. While the CPU utilization is small, power of each server is not mentioned effectively and therefore the energy efficiency for each task is high. In other hand while the CPU utilization is high as well as the energy utilization of each server is high, due to the contest for resources between tasks, it leads to degradation of performance and more execution time per task. In previous work the variation of energy for each task is measured by using "U-shaped" curvature with CPU utilization. So it can be understood that the servers accomplish the optimal energy efficiency when all servers consecutively at its best possible performance. Get this best optimal result of enery efficiency for each server, first give the major work related description of the energy-efficient multi-job scheduling difficulty and then build its matching particle swarm optimization (PSO) algorithm.

The scheduling procedure of the algorithm considers the N servers for each data center. Consider the present utilization of the CPU resources for each server k is denoted as CSk and its best optimal values of CPU utilization are CO_k , where k = 1, 2, ... N. If there are J jobs to perform for each cloud server $A = \{A_1, \dots, A_i\}$ necessitate being process and the input server data for each job A_q is D_q where $q = 1, 2, \dots, J$. The input data file of each and every cloud server data D_q determination is separated into m_q equal splits with each size, consequently present be $\overline{m} = \sum_{q=1}^{\overline{F}} m_q$ splits, which are denoted as in the equation s D = $\{D_1, D_2, \dots, D_F\} = \{d_1, d_2, \dots, d_{\overline{m}}\}$. It first required storing the result of each splits on N servers. To make sure the consistency of data, every split might select combination of three dissimilar servers for each and every storage node. Using a $\overline{m} \times 3$ matrix P to correspond to the storage space position of each split, and the constituent p_{ii} indicates the storage space position of split d_i , somewhere integer $p_{ij} \in [1, N], i = 1, 2, ..., \overline{m}$ denoted the nodes and j = 1,2,3... ... the corresponds to the MapReduce structure, know that every input data D_q determination to be procedure by map and reduce process, it is represented as m_q and r_q with less CPU utilization for map and reduce process, it is also represented as CM_q and CR_q .

The major difficulty of the process is how to assign the job to each and every split of data center for N server with less energy efficiency, for that purpose need to convert the map and reduce task data into vector form of representation that is $v = \sum_{q=1}^{F} m_q + \sum_{q=1}^{F} r_q$. The vector representation of data center is converted into scheduling task with current node and NeighborNode S = $(s_1, s_2, \dots, s_i, \dots, s_v)$ to represent the completed task of scheduling procedure, and the ith constituent of vector S indicate that task i is assigned on server s_i where $1 \le s_i$ \leq N and i = 1, 2, ..., v. Traversing throughout the scheduling process S and achieve the set of map and reduce results for each and every job A_q which are assigned on server k, it is denoted as M_q^k and R_q^k , correspondingly, where k = 1, 2, ..., N and q =1, 2, ..., J Let $NM_a^k = |M_a^k|$ and $NR_a^k = |R_k^q|$. Here give the PSO optimization model for the multi-job scheduling

difficulty with energy efficiency based on MapReduce structure for cloud computing:

$$\min \sum_{k=1}^{N} \left(CO_{K} - \left(CS_{K} + \sum_{q=1}^{F} (NM_{K}^{q} \times CM_{q}) + \sum_{q=1}^{F} (NR_{K}^{q} \times CR_{q}) \right)^{2}$$
(1)

satifies that for scheduling schema S,

$$\begin{cases} s_i \in [p_{i1}, p_{i2}p_{i3}] & \text{for } i = 1, 2, \dots, \overline{m} \\ s_i \in [1, N] & \text{for } i = \overline{m} + 1, \overline{m} + 2, \dots, v \end{cases}$$
(2)

$$NM_{K}^{q} = \left| \left\{ s_{i} | s_{i} = k, i \right. \\ = \sum_{j=0}^{q-1} m_{j} + 1, \sum_{j=0}^{q-1} m_{j} + 2, ..., \sum_{j=0}^{q-1} m_{j} + m_{q} \right\} \right|$$
(3)

where $m_0 = 0, k = 1, 2, ..., N, q = 1, 2, ..., F$

$$NR_{K}^{q} = \left| \begin{cases} s_{i} | s_{i} = k, i \\ = \overline{m} \\ + \sum_{j=0}^{q-1} r_{j} + 1, \sum_{j=0}^{q-1} r_{j} + 2, ..., \sum_{j=0}^{q-1} r_{j} \\ + r_{q} \end{cases} \right|$$
(4)

where $r_0 = 0, k = 1, 2, ..., N, q = 1, 2, ... F$

$$\begin{array}{l} \text{CS}_{k} + \sum_{q=1}^{F} (NM_{K}^{q} \times CM_{q}) + \sum_{q=1}^{F} (NR_{K}^{q} \times CR_{q}) \leq 1 \end{array} \tag{5}$$

where $k = 1, 2, ..., N, CM_q \in [0, 1], q = 1, 2, ...F$

The objective funtion of the PSO algorithm needs to calculate the CPU utilization after scheduling and their optimal points. Equation (2) express to facilitate if there is map tasks_i is assigned to server s_i and then it stores the corresponding data of this map tasks_i. This is because the MapReduce structure is mostly used in enormous data dispensation and the network bandwidth is a comparatively limited resource requirment in cloud computing environment. MapReduce prefers affecting the decision-making group discovery algorithm to the corresponding node which stores the data, other than moving the data as in conventional distributed computing. These types of scheduling schema avoid a large-scale data progress by not only reducing the bandwidth, but also map and process the data in efficient manner. Equation (3) and (4) compute the number of map tasks NM_{K}^{q} and reduce tasks NR_{K}^{q} of job A_{q} which are assigned

to server k. Equation (5) denotes to utilization of CPU for any server must not go beyond earlier than and following the task scheduling.

A particle swarm optimization (PSO) is the general comparable to a behaivour of fish or bird moving in dimensional search or investigation search space. Bases on the individuality of this energy efficient problem, agree to the integer coding, convert the map and reduce task data into vector form of representation that is v = $\sum_{q=1}^{F} m_q + \sum_{q=1}^{F} r_q$ including $\overline{m} = \sum_{q=1}^{F} m_q$ map tasks and $\bar{r} = \sum_{q=1}^{F} r_q$ reduce tasks. The initialization of every one particle is the to consider the tasks to be scheduled with vector $S = (s_1, \dots, s_v)$ as an individual to represent a scheduling scheme S indicate that task_i is assigned on servers_i. All particles have fitness values demonstrating their performances of each and every server K and velocities which straight the journey of particles. Equation (1) represents each particle location of each server energy efficiency best values are inclined by together both local and global best energy efficiency optimial results, it is referred to as pbest, gbest. Therefore particles have a tendency to fly towards an improved best energy efficiency exploration area throughout the search procedure. A particle position on the search freedom is specified by two basics, namely its velocity and position, which are updated in each and every generation as follows:

Procedure 1: Energy efficiency particle swarm energy-efficient optimization based multi-job scheduling algorithm PSOBEMJS ()

- Step 1: Initializing the particles with scheduling vector $S = (s_1, \dots, s_v)$ and mapreduce functions NR_K^q and NM_{K}^{q} let $NM_{K}^{q} = 0$ and $NR_{K}^{q} = 0$ where k = 1,2.. N and q = 1,2,..q empty set M_k and R_k
- Step 2: For $i = 1, 2, \dots, N$ where N is the size of the paritcles that corresponds to the scheduling vector. For each element s_i of individual S set $k = s_i$ and $m_0 = 0$
- Step 3: For a job A_q where q = 1, 2, ..., J3.1. If $i = \sum_{j=0}^{q-1} m_j + 1, \sum_{j=0}^{q-1} m_j + 2, ..., \sum_{j=0}^{q-1} m_j + m_q$, NM^{*q*}_K plus one and put i into set Mk 3.2. Else
 - If $i = \overline{m} + \sum_{j=0}^{q-1} r_j + 1, \sum_{j=0}^{q-1} r_j + 2, \dots, \sum_{j=0}^{q-1} r_j + r_q$, NR^q plus one and put 3.3. If i into set R_k
- Step 4: For j = 1, 2, ..., K where k is the number of servers and randomly initializes frequency to the servers
- Step 5: Initialize a population of particles with random positions and velocities V[i] in the search space.
- Step 6: Initialize the local best energy efficiency as pBest of each scheduling vector pbest $[i] = S_i$
- Step 7: Evaluate objectives of each particle using the (2), (3), (4), (5).

Step 8: Initialize the Global Best particle (gBest) with the best one among N the particles: gBest =Best particle found in S_i

Step 9: End For

- **Step 10:** Add the no dominated solutions found in S into objective function in step (7)
- **Step 11:** Initialize the iteration number t = 0
- **Step 12:** *Repeat until* t > G (*G* is the maximum number of iterations)
 - 12.1.for i = 1, 2, ..., N
 - 12.2.Randomly select the global best particle for S_i from the map reduce vector v store its position in *gBest*.
 - 12.3.Calculate the new velocity *V*[*i*] according to following equation

$$V_i^{k+1} = \omega V_i^k + c_1 r_1 (pbest_i - S_i^K) + c_2 r_2 (gbest S_i^{k+1} = S_i^k + V_i^{k+1}$$

12.4.Compute the new position of S_i according to following equation

 $V_i^{k+1} = V_i^k + ((R_1 \otimes (pbest_i \ominus S_i^K) \oplus (R_2 \otimes (gbest \ominus S_i^K) S_i^{k+1}) = S_i^k \oplus V_i^{k+1}$

- **Step 13:** *if* (t < G * PUE) *then* (*PUE is the* Power usage effectiveness) Perform mutation on S_i
- Step 14: Find best S_i
- Step 15: End For
- Step 16: Update the personal best solution of each particle S_i
- **Step 17:** if $S_i \leq pbest_i \lor S_i \sim pbests_i$ then Then $pbests_i = S_i$ update current solution
- **Step 18:** Add non relevant scheduling task to reduce R_k
- **Step 19:** if $S_i \neq x \forall x \in S$ Then $S = S \cup S_i$
- Step 20: Remove all particles dominated by S_i in S $S = S - \{y \in S | Y < S_i\}$
- **Step 21:** If the archive is full then randomly select the article to be replaced from *map reduce with scheduling task* S_i with respect to NR_K^q and NM_K^q
- **Step 22:** If the stopping criterion is met step 12, then output *gBest* and its objective value; otherwise, go to Step (6)

Step 23: Return the best result

Power usage effectiveness (PUE) is used to evaluate the energy efficiency of each data and it is the ration of sum of all power used by data center delivered to cloud computing equipment. It is to determine of how professionally a processor data center use its power:

$$PUE = \frac{Total \ facility \ number}{IT \ equipment \ power}$$

Then now proceed how the energy efficiency concept is performed for each and every phase of the group discovery algorithm both energy efficiency and network latency. The procedure of these three phase as follows:

A. Initialization:

Procedure definition:

CheckForGroupableToVisitNodeRoot (VisitNodem, NeighborNode), CheckForEnergyEfficiency(VisitNodem, NeighborNode) from PSOBEEMJS() if *sumOfLatency(neighborOfVisitNode,rootOfVisitNode)* > groupThershold and sumOfLatency(neighborOfVisitNode, *rootOfVisitNode*) > *groupThreshold* and *if* sumOfEnergyEfficiency(neighborOfVisitNode, *rootOfVisitNode*) < *PUE then* increase moreThanGroupThresholdCounter end *if anylatency (visitnode, neighbornode) < latency* (visitNode, previous OfVisitNode) and anyenergy efficiency (visitnode, neighbornode) > latency (visitNode, previousOfVisitNode) then isVisitNodeRemovable = true add visitnodeto tempgroup

End

 $-S_i^K$)

B. Group Discovery Algorithm -- Configuration Phase:

Data:	nodes,	latency,	threshold,
groupThresho	ciency ,PMU		

Result: Groups of Nodes with minimal inter-node latency and less energy efficiency

Initialization: for each node in registry do select visitNode

If numberOfneighborOfVisitNode =0 OR (previous $ofVisitNode = null \&visitnode \neq grouped$) then create newGroup add visitNode to newGroup end for each neighbourNode of visitNode do input latency(visitNode, neighborNode), energy(visitNode,neighborNode) if latency(visitnode, neighbornode) < threshold & energyefficiency (visitnode, neighbornode) $\leq PMU$ then *if neighbornode* \neq *grouped then* add neighbornode into tempGroup call_proc: checkForGroupableToVisitNodeRoot (visitNode, neighborNode) call_proc:CheckForEnergyEfficiency(VisitNodem, *NeighborNode*) from *PSOBEEMJS*() end add neighborNode to tempGroup end else *iflatency*(*visitnode*, *neighbornode*) \leq *latency* (*visitnode*, $neighbornode) \leq threshold \& energy efficiency (visitnode,$ $neighbornode) \leq PMU$ then *if neignbornode* \neq *grouped then* create newgroup add neighbornode to newgroup end end end checkthat the tempgroup

is group table to groupOfRootNode or not

if morethanGroupThersholdCounter
regroupingIndex then
copy tempgroup to groupOfVisitNode
end
else if ThersholdCounter > regroupingIndex then
create newgroup
if is VisitNodeRemovable = true then
add visitNode to newGroup
end
copy tempGroup to newGroup
end
rank visitNode to zero
end

C. Group Discovery Algorithm—Reconfiguration Phase:

Data: nodes, groups, latency, threshold, pairLatency, prevMinLatency, PMU, Energy efficiency

Result: Groups of Nodes with minimal inter-node latency and less energy efficiency

Initialization:

 \leq

IV. EXPERIMENTAL RESULTS

Experimental results are conducted for group discovery algorithm (GDA) with network latency and energy efficiency based on the three clusters. These clusters are physically co-located in the similar experiment excluding in the dissimilar building. Thus the network latency among their nodes and energy efficiency is not extremely high. On standard network latency among the nodes belong to the similar cluster is not a large amount dissimilar than the latency among the nodes belonging to the dissimilar clusters. This network model is moderately diverse from the Grid5000; where nodes belong to the similar site contain much smaller inter-node latency and less energy efficiency than the nodes belong to the dissimilar sites. The node allocation on the cluster was like this.

> Cluster-1: Node 00–19 Cluster-2: Node 20–33 Cluster-3: Node 34–51.

In these experiments, inter-node latencies among the nodes belong to the similar substantial cluster is moderately low as compared to the inter-node latencies among the nodes belonging to the dissimilar physical group. In the experiment, Preprocessing App three times by construction of three variations in the inter-node communication instances. The average communication instances were 15, 30, and 49 for every test run that is 5 and 10 nodes. Our group discovery algorithm (GDA) formed the groups during these variations. Results of these experiments are shown in Table 1, the Fig. 1, 2 shows the performance comparison of experiment one and two with test node 5,10 with corresponding Execution Time GDA with latency and Execution Time GDA with latency and energy, Fig. 3 and Fig. 4 shows the performance evaluation result of Network Latency and energy efficiency. It shows that proposed energy efficieny with network latency group discovery algorithm shows less execution time, more gain ratio and less energy consumption.

Experiment	Preproc.app community Instance	Test application node request	Execution time with GDA(ms) (Latency)	Execution time with GDA(ms) (latency and energy)	%Gain ratio (latency)	Energy (KWh)
Test LC-1.1	15	5	3932	3781	4.23	1.57
Test LC-1.2	30	5	3932	3565	7.27	1.42
Test LC-1.3	39	5	3932	3545	7.89	1.24
Test LC-2.1	15	10	5611	5394	3.67	1.45
Test LC-2.2	30	10	5611	5251	5.94	1.32
Test LC-2.3	39	10	5611	5214	6.20	1.04

Table 1. Performance Evaluation on Local Clusters

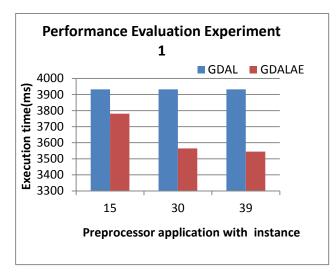


Fig. 1. Performance Evaluation of Experiment 1 vs Execution Time

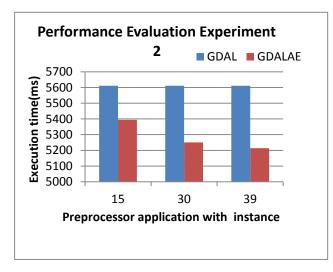


Fig. 2. Performance Evaluation of Experiment 2 vs Execution Time

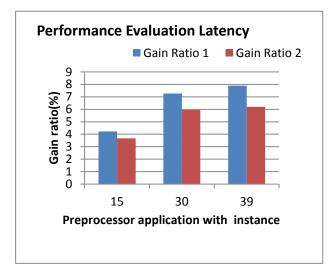


Fig. 3. Performance Evaluation of Experiment vs Network Latency

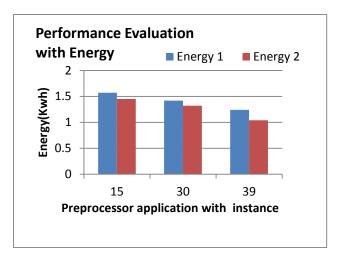


Fig. 4. Performance Evaluation of Experiment vs Energy efficiency

V. CONCLUSION AND FUTURE WORK

The energy efficiency of the each and every cloud plays a major important role to improve the overall energy utilization. This paper majorly focuses on how to reduce the energy utilization of cloud servers throughout suitable scheduling schema. Taking full contemplation of the association among the result of cloud server with less network latency and less energy utilization of servers, propose a novel network latency and energy-efficient particle swarm optimizaation based multi-job scheduling representation based on the data processing structure, MapReduce, and give the equivalent algorithm. And also proposed a Particle Swarm Optimization (PSO) method for scheduling the tasks and which also improve the energy efficiency by finding the fitness value of the particles. It specially target the state when do not contain entire information concerning all the inter-node latencies and energy efficient information from PSOBEEMJS algorithm. The proposed system provides a possible solution for grouping of nodes with respect towards their inter-node latency and less energy efficiency.

Proposed optimization based workflow scheduling in cloud computing is not a full-grown field. Most of the obtainable mechanism efforts reduce either the make span or cost only. Though, in future work will map to believe additional objectives such as dependability, protection in adding together to the energy utilization mean to apply our algorithm in the real cloud.

REFERENCES

- P. Mell and T. Grance, "The NIST definition of cloud computing," National Institute of Standards and Technology, vol. 53, no. 6, 2009.
- [2] J. Hamilton, "Cooperative expendable micro-slice servers CEMS: low cost, low power servers for internet-scale services," Citeseer.
- [3] B. Karrer, E. Levina, M.E.J. Newman, Robustness of community structure in networks, Physical Review E 77 (2008) http://dx.doi.org/10.1103/PhysRevE. 77.046119.

- [4] G.W. Flake, S. Lawrence, C.L. Giles, F.M. Coetzee, Selforganization and identification of web communities, IEEE Computer 35 (2007) 66–71. http://dx.doi.org/10.1109/ 2.989932.
- [5] L.H. Hartwell, J.J. Hopfield, S. Leibler, A.W. Murray, From molecular to modular cell biology, Nature 402 (1999) C47–C52. http://dx.doi.org/10.1038/35011540.
- [6] S. Redner, Citation statistics from more than a century, Physical Review (2004).
- [7] C.T. Zahn, Graph-theoretical methods for detecting and describing gestalt cluster, IEEE Transactions on Computers C-20 (1971) 68–86. http://dx.doi.org/ 10.1109/T-C.1971.223083.
- [8] S. Malik, F. Huet, D. Caromel, RACS: a framework for resource aware cloud computing, in: Proceedings of the 7th IEEE International Conference for Internet Technology and Secured Transactions, ICITST 2012, 2012.
- [9] R. Andersen, F. Chung, K. Lang, Local graph partitioning using pagerank vectors, in: Proceedings of the 47th Annual IEEE Symposium on Foundations of Computer Science, FOCS'06, 2006, pp. 475–486. http://dx.doi.org/10.1109/ FOCS.2006.44.
- [10] K. Lang, S. Rao, A flow-based method for improving the expansion or conductance of graph cuts, in: D. Bienstock, G. Nemhauser (Eds.), Proceedings of the 10th International IPCO Conference on Integer Programming and Combinatorial Optimization, in: Lecture Notes in Computer Science, Springer, Berlin, Heidelberg, 2004, pp. 383–400.
- [11] R.J. Gil-Garcia, J.M. Badia-Contelles, A. Pons-Porrata, A general framework for agglomerative hierarchical clustering algorithms, in: Proceedings of the 18th International Conference on Pattern Recognition, ICPR 2006, 2006, pp. 569–572. http://dx.doi.org/10.1109/ICPR.2006.69.
- [12] A. Beloglazov and R. Buyya, "Energy efficient allocation of virtual machines in cloud data centers," in Proceedings of the 10th IEEE/ACM International Symposium on Cluster, Cloud, and Grid Computing (CCGrid '10), pp. 577–578, Melbourne, Australia, May 2010.
- [13] A. Berl, E. Gelenbe, M. Di Girolamo et al., "Energyefficient cloud computing," Computer Journal, vol. 53, no. 7, pp. 1045–1051, 2010.
- [14] R. Buyya, A. Beloglazov, and J. Abawajy, "Energy-Efficient management of data center resources for cloud computing: a vision, architectural elements, and open challenges," Distributed, Parallel, and Cluster Computing, http://arxiv.org/abs/1006.0308/, pp. 6–17, 2010.
- [15] J. Baliga, R. W. A. Ayre, K. Hinton, and R. S. Tucker, "Green cloud computing: balancing energy in processing, storage and transport," Proceedings of the IEEE, vol. 99, no. 1, pp. 149–167, 2011.
- [16] L. A. Barroso and U. H⁻ olzle, "The datacenter as a computer: an introduction to the design of warehouse-scale machines," Synthesis Lectures on Computer Architecture, vol. 4, no. 1, pp. 1–108, 2009.
- [17] "Google's chiller-less data center," 2009, http://www.datacenterknowledge.com/
- [18] S. Srikantaiah, A. Kansal, and F. Zhao, "Energy aware consolidation for cloud computing," in Proceedings of the Conference on Power aware computing and systems, p. 10, USENIX Association, San Diego, Calif, USA, 2008.

Authors' Profiles

Nandhini Arul, completed her B.E Computer Science and Engineering from vidhya Vikkas College of Engineering and



Technology, affiliated to Anna University -Chennai, Tamil Nadu, India by 2012. Currently pursuing her M.E Computer Science and Engineering from Sri Ramakrishna Engineering College, affiliated to Anna University, Chennai, Tamil Nadu, India. And her area of interest is in Cloud Computing and Computer Networks.



Saravana Balaji Balasubramanian, completed his B.E Computer Science and Engineering from Madurai Kamaraj University, India by 2004 and M.E Computer Science and Engineering from Anna University, Chennai,India by 2006. He is currently working as Assistant Professor (Sr.G), Department of Computer Science and Engineering (PG), Sri

Ramakrishna Engineering College, Coimbatore, India and pursuing his doctoral degree research under Anna University, Chennai, India. His area of research includes Cloud Computing, Semantic Web and Information Systems.

How to cite this paper: Nandhini A., Saravana Balaji B., "Energy-Efficient PSO and Latency Based Group Discovery Algorithm in Cloud Scheduling", International Journal of Information Technology and Computer Science(IJITCS), vol.6, no.10, pp.48-55, 2014. DOI: 10.5815/ijitcs.2014.10.07